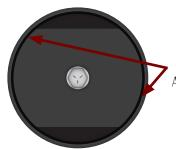


BLACK STAMPED STEEL DISC BASES


TUBE BOTTOM (BOTTOM)



Welded anchor plate at bottom of tube.

Anchor plate also has a welded nut on back of anchor plate.

TUBE BOTTOM (SIDE)



Oak Street uses a short bolt to screw into the welded anchor plate. This is a much improved method than the competitors, which use a long rod that will torque & stretch when force is applied - making it permanently loose.

Our bolt also has both a lock washer & a flat washer. The flat washer keeps the lock washer from catching on the anchor plate, preventing the bolt from becoming loose.

SPIDER / TUBE TOP (SIDE)

Oak Street's spiders are bigger than most competitors - providing additional strength & durability

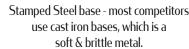
BASE (TOP)


BASE (BOTTOM)

SPIDER (TOP)

-]]"·







Welded glide tabs with hollow back not possible with cast iron bases drastically reduce the chances of having a bad tab for glides.

BASE SIZE	PART NUMBER
18″ Disc Base	B18Disc
22″ Disc Base	B22Disc
30″ Disc Base	B30Disc

Oak Street bases are the best in the industry - quick to assemble & extremely durable- at virtually the same price as competitor's cast iron bases.

- Constructed of Black Stamped Steel for unparalleled strength & stability will not fracture under heavier weights like cast iron bases
- Easy two-piece construction for quick assembly
- Includes non-marring adjustable levelers
- Spider attaches to tabletop with (8) 3/4" #10 screws
- Recommended to use one size larger base for bar height applications
- Compatible with 3" or 4" standard height or bar height tubes
- F.O.B. Monticello, IA; Statesville, NC & Rancho Cucamonga, CA

SUGGESTED BASE APPLICATIONS

SQUARE TOPS	RECTANGULAR 24" TOPS	RECTANGULAR 30" TOPS	RECTANGULAR 36 - 42" TOPS	ROUND TOPS
24" x 24" : B18Disc	24" x 24" : B18Disc	30" x 36" : B22Disc	36" or 42" x 48" : B22Disc	30" Round : B18Disc
30" x 30" : B18Disc	24" x 36" : B222Disc	30" x 48" : B22Disc	36" or 42" x 60" : B30Disc	36" Round : B22Disc
36" x 36" : B22Disc	24" x 48" : B22Disc	30" x 60" : (2) B22Disc	36" or 42" x 72" : (2) B22Disc	42" Round : B22Disc
42" x 42" : B30Disc	24" x 60" : (2) B18Disc	30" x 72" : (2) B22Disc	36" or 42" x 96" : (3) B22Disc	48" - 60" Round : B30Disc
10" v 10" . D20Di se	24" y 72" . (2) P10D ice	20" v 06" . (2) D22D ice		

48" x 48" : **B30Disc** 24" x 72" : **(2) B18Disc** 30" x 96" : **(3) B22Disc**